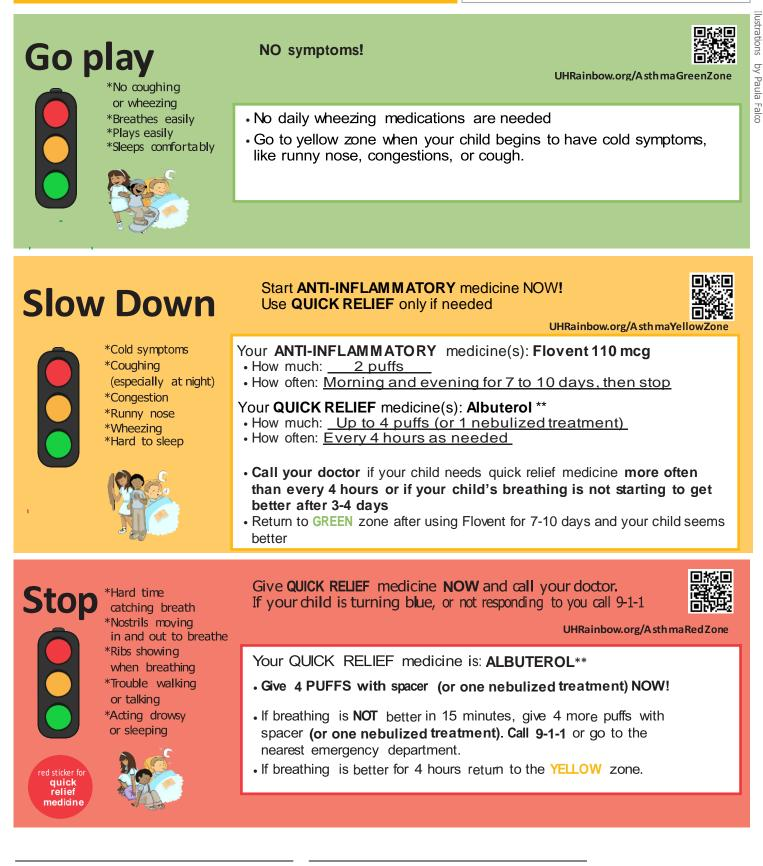
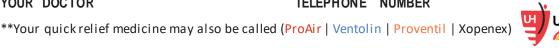
## Viral Wheezing Home Management Plan (1-4 years and wheezes with colds)





## How to use an inhaler with a spacer Works as well as a nebulizer!



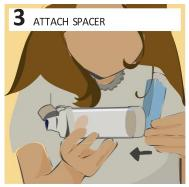
## **University Hospitals** Rainbow Babies & Children's 🧑



Remove cap from mouthpiece of inhaler and spacer. Shake inhaler well.



Prime the inhaler by spraying out 4 puffs of medication if the inhaler is new or hasn't been used in 2 weeks or longer.



Attach the inhaler to the spacer.

From the American College of Chest Physicians Ilustrations by Paula Falco



Place lips around spacer mouthpiece. Take a deep breath IN and then breathe OUT slowly into the spacer.



Hold breath for 5 seconds before breathing out.



Press the inhaler one time. This puts one puff of medicine into the spacer.



If your child needs to take another puff of medicine, wait 1 minute. After one minute, repeat steps 4 to 7.



Breathe IN deeply but SLOWLY. \*\*Breathe in slower if the spacer whistles\*\*



Rinse mouth if the medicine taken was an inhaled steroid. Do not swallow the water.

Scan code for video demonstration of how to use albuterol inhaler with a facemask

UHRainbow.org/AsthmaMDISpacer



Scan code for video demonstration of how to use albuterol inhaler with mouthpiece

